

# November 6, 2012 General Election Final Amended Official Canvass Certification Data

#### **FINAL RESULTS**

Amended Official Election Results for the November 6, 2012 General Election are attached to the Election Summary Report. Amended results include updates based on one (1) post-absentee ballot and twenty-two (22) provisional ballots determined to be valid after the amended certification on January 15, 2013.

NOTE: There are seven (7) contests within districts overlapping thirteen (13) surrounding counties. Cuyahoga County is the most populous county in six (6) of those contests. The combined totals of all counties in those six (6) contests are reflected in the "Most Populous Results".

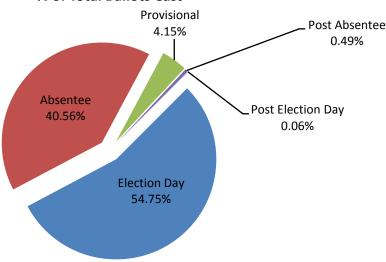
#### **SUMMARY OF OFFICIAL CANVASS**

There were a total of 650,437 ballots tabulated for the November 6, 2012 General Election. Below is a breakdown of the ballots counted by category and a percentage of the total vote by category.

Category	Ballots Cast	% of Total Ballots Counted
Election Day	356,093	54.75%
Absentee	263,829	40.56%
Provisional	26,990	4.15%
Post Absentee	3,156	0.49%
Post Election Day	369	0.06%

Total 650,437

#### % of Total Ballots Cast





#### ABSENTEE / VOTE BY MAIL

The Cuyahoga County Board of Elections received a total of 291,502 valid Absentee/Vote by Mail applications. Of those requests, 269,761 ballots were returned (92.5%). The Ballot Department tabulated 266,985 Absentee / Vote by Mail Ballots (91.6%) of the applications processed. There were 2,776 ballots challenged in this election resulting in a challenge rate of 1.03%\*. Details of the challenges are below.

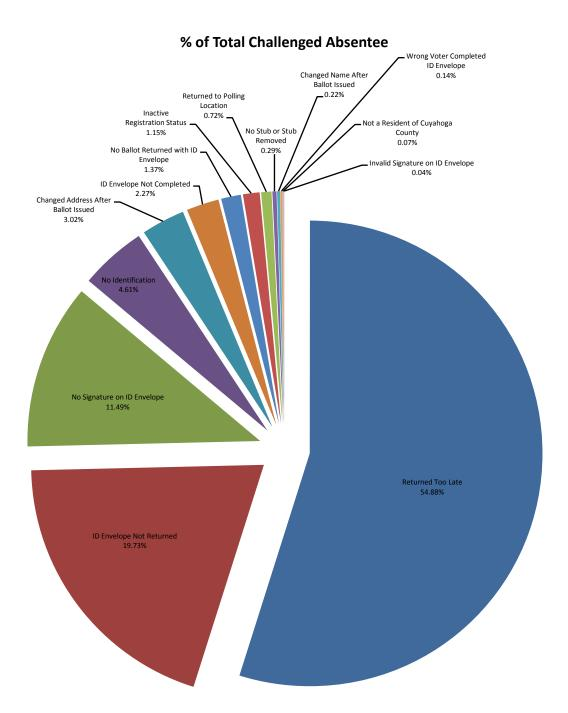
\*The Absentee Ballot Challenge Rate is 0.47% when the Absentee Ballots postmarked after the deadline are excluded.

Absentee Challenge Category	Number of Challenged Ballots	% of Total Challenged Absentee
Returned Too Late	1524	54.88%
ID Envelope Not Returned	548	19.73%
No Signature on ID Envelope	319	11.49%
No Identification	128	4.61%
Changed Address After Ballot Issued	84	3.02%
ID Envelope Not Completed	63	2.27%
No Ballot Returned with ID Envelope	38	1.37%
Inactive Registration Status	31	1.15%
Returned to Polling Location	20	0.72%
No Stub or Stub Removed	8	0.29%
Changed Name After Ballot Issued	6	0.22%
Wrong Voter Completed ID Envelope	4	0.14%
Not a Resident of Cuyahoga County	2	0.07%
Invalid Signature on ID Envelope	1	0.04%

2,776

ABSENTEE DATA		
Total Ballots - COUNTED	650,437	
Absentee Ballots - REQUESTED	291,502	
Absentee Ballots - RETURNED	269,761	
Absentee Ballots - COUNTED	266,985	
Absentee Ballots - CHALLENGED	3,898	
Challenges - CORRECTED	1,122	
Challenges - NOT CORRECTED	2,776	
Challenges - LATE RETURN	1,524	
% Counted of All Ballots Counted	41.05%	
% Returned of Absentee Ballots Requested	92.54%	
% Remaining Challenges of Absentee Ballots Returned	1.03%	
% Challenged Not Including Late	0.47%	
% Corrected of All Challenges	28.78%	
% Corrected Not Including Late	47.24%	
% Late of All Absentee Ballots Returned	0.56%	
% Late of All Remaining Challenges	54.88%	







## PROVISIONAL VOTING SUMMARY

A total of 31,848 Provisional Ballots were cast In-House and on Election Day. Of those ballots, 26,990 (84.75%) were valid and tabulated by the Ballot Department. There were 4,858 invalid Provisional Ballots resulting in a 15.25%\* rejection rate for this election. Details of the rejections are below.

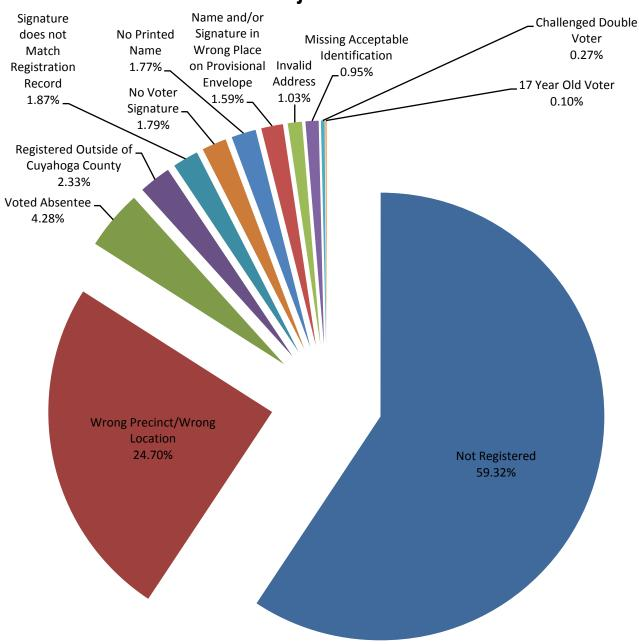
\* The Provisional Ballot Rejection Rate is 6.15% when Provisional Voters who have already cast an Absentee Ballot and those who are not currently registered to vote are excluded.

Reason for Rejection	# Rejected	% of Total Provisional Rejections
Not Registered	2,882	59.32%
Wrong Precinct/Wrong Location	1,200	24.70%
Voted Absentee	208	4.28%
Registered Outside of Cuyahoga County	113	2.33%
Signature does not Match Registration Record	91	1.87%
No Voter Signature	87	1.79%
No Printed Name	86	1.77%
Name and/or Signature in Wrong Place on Provisional Envelope	77	1.59%
Invalid Address	50	1.03%
Missing Acceptable Identification	46	0.95%
Challenged Double Voter	13	0.27%
17 Year Old Voter	5	0.10%
Total	4,858	

Provisional Ballots - CAST	31,848
Provisional Ballots - VALID	26,990
Provisional Ballots - REJECTED	4,858
Rejected – Absentee Voters	208
Rejected - Not Including Absentee Voters	4,650
Rejected - Not Registered	2,882
Rejected - Not Including Not Registered	1,976
Rejected - Not Including Not Registered or Absentee Voters	1,768
Rejected - WRONG LOCATION	1,200
% Valid of All Provisional Ballots Cast	84.75%
% Rejected of All Provisional Ballots Cast	15.25%
% Rejected Not Including Absentee Voters	14.70%
% Rejected Not Including Not Registered or Absentee Voters	6.15%
% Wrong Location of All Provisional Ballots Cast	3.77%



## % of Total Rejected Provisionals





## **BALLOT REMAKES**

During the election, 12,043 ballot pages were processed in accordance with the CCBOE Remake Policy (approved by the Board on November 2, 2012). Of those, 4,915 ballot pages were processed during the Unofficial Canvass; the remaining 7,128 were processed during the Official Canvass. The following is a breakdown by category:

	Number of Remake	% of Total
Reason for Remake	Processed	Processed
1 - Ballot folded, torn or mutilated.	1,893	15.72%
2 - Ballot contains indeterminate marks not made by the voter.	245	2.04%
3 - UOCAVA Ballot that cannot be accurately read by automatic tabulating equipment.	3,555	29.53%
4 - Ballot contains votes for ineligible contest(s).	2,751	22.82%
5 - Voter marked entire ballot contrary to the instruction listed at the beginning of the ballot.	123	1.02%
6 - Voter marked part of the ballot according to the ballot marking instructions contained on the ballot, and part of the ballot contrary to the instructions.	73	0.61%
7 - Over vote, voter marked the ballot more than the permissible number of times for a particular contest, and there is no indication of contrary intent.	1,458	12.11%
8 - Voter marked the ballot more than the permissible number of times for a particular contest, however, the voter also made an indication of contrary intent and the voter's choice can be determined.	1,726	14.34%
9 - Voter filled in the oval next to a candidate for an office and also cast a write-in voter for a different candidate for the same office by filling in the oval of, and the writing in of, the name of a write-in candidate.	1	0.01%
10 - Voter filled in the oval next to a candidate for an office and also cast a write-in vote for the same candidate for the same office by filling in the oval next to the blank space provided for write-in candidates.	218	1.81%

**TOTAL REMAKES PROCESSED** 

12,043

Stage of Election	Number of Ballots	% of Total
Unofficial	4,915	40.81%
Official	7,128	59.19%

Total 12,043



#### **OVER VOTES**

There were a total of 10,535 over votes recorded, resulting in a 0.05% over vote rate for the election. The exact number of over voted ballots is unknown as the Unity system reports over votes on a per-contest basis, thus a ballot containing multiple over votes is recorded multiple times. A detailed listing of over votes cast by contest is attached.

## POLL BOOK JUSTIFICATION AND BALLOT RECONCILIATION

All 1,063 precincts were involved in this election. The number of signatures in the Poll Books matches the number of Ballots Cast in 715 (67%) precincts. Below is a breakdown of the range of discrepancies between the number of signatures in the poll books and the number of ballots cast on Election Day.

Number of Precincts	Range	
99	3 – 9 Discrepancies	
107	2 Discrepancies	
142	1 Discrepancy	
TOTAL = 348		

A review of the ballots cast on Election Day was completed for all of the precincts with a discrepancy.

A review of the Ballot Reconciliation has 620 (57%) precincts reconciling. Below is a breakdown of the range of discrepancies in the remaining precincts:

Number of Precincts	Range	
62	3 – 15 Discrepancies	
93 2 Discrepancies		
306 1 Discrepancy		
TOTAL = 461		

A review of the data by polling location indicates that 177 of the 461 precincts reconcile at the polling location. This increases the total number of reconciled precincts to 797 (74%).

#### RECOUNTS

Automatic Recounts were conducted in the three (3) races listed below. Recount results for these contests were previously certified.

- State Representative 7<sup>th</sup> District
- Issue 116 Strongsville CSD Bond Issue
- Issue 119 Cleveland Charter Amendment



## **AUDIT**

The post-election audit began on December 18, 2012 in the three (3) races listed below. A detailed summary of the risk limiting audit is attached.

- President of the United States
- Justice of the Supreme Court FTC 1/1/2013
- Judge of Court of Common Pleas General Division FTC 1/12/2013

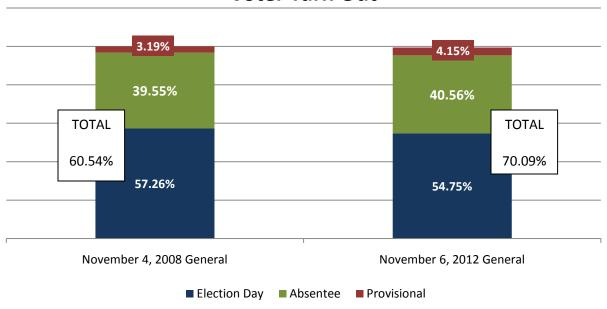


## HISTORICAL DATA FOR MUNICIPAL GENERAL ELECTIONS

The following data sets and graphs include comparisons related to election information and voting method distributions (ballot categories).

	November 4, 2008 General	November 6, 2012 General
Precincts	1,436	1,063
Registered Voters	1,111,286	927,996
Ballot Cast - Counted	672,750	650,437
Election Day	385,204	356,093
Absentee	266,053	263,829
Provisional	21,493	26,990
Post Absentee	Included in Absentee	3,156
Post Election Day	Included in Election Day	369
Voter Turnout	60.54%	70.09%

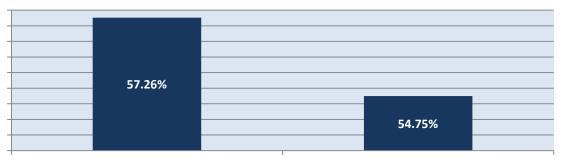
## **Voter Turn Out**



	November 4, 2008 General	November 6, 2012 General
Election Day	57.26%	54.75%
Absentee	39.55%	40.56%
Provisional	3.19%	4.15%



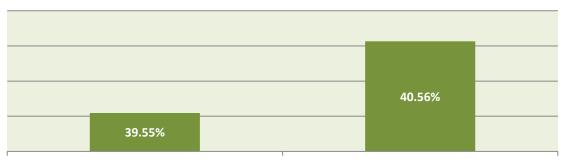
# **Election Day Voting Trend**



November 4, 2008 General

November 6, 2012 General


# **Absentee Voting Trend**



November 4, 2008 General

November 6, 2012 General

# **Provisional Voting Trend**



November 4, 2008 General


November 6, 2012 General



#### **Absentee Data**

	November 4, 2008	November 6, 2012
	General	General
TOTAL BALLOTS COUNTED	672,750	650,437
TOTAL ABSENTEE BALLOTS REQUESTED	292,619	291,502
TOTAL ABSENTEE BALLOTS RETURNED	266,053	269,761
TOTAL ABSENTEE BALLOTS COUNTED	260,589	266,985
TOTAL BALLOTS CHALLENGED	7,154	3,898
CHALLENGES CORRECTED	1,690	1,122
CHALLENGES NOT CORRECTED	5,464	2,776
ABSENTEE BALLOTS RETURNED LATE	1,591	1,524
% COUNTED of All Ballots Counted	38.73%	41.05%
% RETURNED of Absentee Ballots Requested	90.92%	92.54%
% CHALLENGED of VBM Ballots Returned	2.05%	1.03%
% CHALLENGED Not Including Late	1.46%	0.47%
% CORRECTED of All Challenges	23.62%	28.78%
% CORRECTED Not Including Late	30.38%	47.24%
% LATE of Absentee Ballots Returned	0.60%	0.56%
% LATE of All Remaining Challenges	29.12%	54.88%
% LATE of All Remaining Challenges	29.12%	54.88%


# **Challenge Rate**



November 4, 2008 General

November 6, 2012 General

# **Challenge Rate (Excluding Late)**



November 4, 2008 General

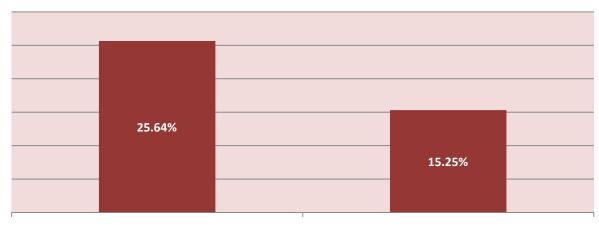
November 6, 2012 General



#### **Provisional Data**

	November 4, 2008 General	November 6, 2012 General
Provisional Ballots - CAST	28,903	31,848
Provisional Ballots - VALID	21,493	26,990
Provisional Ballots - REJECTED	7,410	4,858
Rejected – Absentee Voters	91	208
Rejected - Not Including Absentee Voters	7,319	4,650
Rejected - Not Registered	3,238	2,882
Rejected - Not Including Not Registered	4,172	1,976
Rejected - Not Including Not Registered or Absentee Voters	4,081	1,768
Rejected – Wrong Location	3,423	1,200
% Valid of All Provisional Ballots Cast	74.36%	84.75%
% Rejected of All Provisional Ballots Cast	25.64%	15.25%
% Rejected Not Including Absentee Voters	25.40%	14.70%
% Rejected Not Including Not Registered or Absentee Voters	16.56%	6.15%
% Wrong Precinct (Total) of All Provisional Ballots Cast	11.84%	3.77%

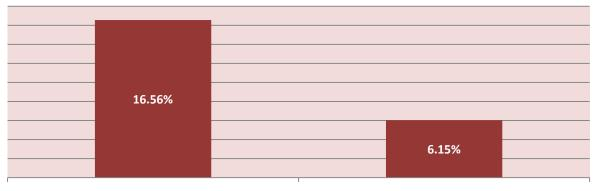
# **Rejection Rate**



November 6, 2012 General



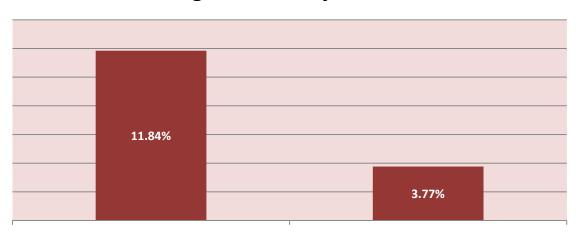
# Rejection Rate (Excluding Not Registered and Absentee Voters)



November 4, 2008 General

November 6, 2012 General

# **Wrong Location Rejection Rate**



November 4, 2008 General

November 6, 2012 General

Contest	Total Votes	Election Day	ED Over Votes	Absentee	ABS Over Votes	Other	Other Over Votes	Total Over Votes	%
UNITED STATES PRESIDENT/VICE PRESIDENT	647,011	353,391	949	261,755	547	30,093	276	1,772	0.27%
UNITED STATES SENATOR	616,055	336,585	332	251,616	204	27,253	65	601	0.10%
UNITED STATES REP 9TH DISTRICT	108,217	63,861	22	39,567	8	4,754	5	35	0.03%
UNITED STATES REP 11TH DISTRICT	224,201	115,853	0	96,841	0	11,507	0	0	0.00%
UNITED STATES REP 14TH DISTRICT	52,925	27,759	16	23,718	9	1,421	2	27	0.05%
UNITED STATES REP 16TH DISTRICT	133,035	70,809	12	58,405	10	3,797	2	24	0.02%
STATE SENATE 24TH DISTRICT	176,956	93,476	63	78,680	43	4,685	9	115	0.06%
STATE REP 6TH DISTRICT	60,806	30,964	34	28,343	14	1,448	3	51	0.08%
STATE REP 7TH DISTRICT	55,363	29,415	6	24,460	8	1,473	1	15	0.03%
STATE REP 8TH DISTRICT	49,413	25,369	33	21,766	26	2,215	4	63	0.13%
STATE REP 9TH DISTRICT	43,389	21,218	0	20,335	0	1,836	0	0	0.00%
STATE REP 10TH DISTRICT	28,910	15,565	0	11,434	0	1,911	0	0	0.00%
STATE REP 11TH DISTRICT	27,897	14,526	0	11,674	0	1,697	0	0	0.00%
STATE REP 12TH DISTRICT	36,429	18,515	0	16,270	0	1,644	0	0	0.00%
STATE REP 13TH DISTRICT	37,671	22,623	13	12,751	5	2,275	4	22	0.06%
STATE REP 14TH DISTRICT	42,225	23,556	5	17,128	5	1,531	0	10	0.02%
STATE REP 15TH DISTRICT	40,097	22,588	10	16,081	4	1,412	2	16	0.04%
STATE REP 16TH DISTRICT	59,302	32,407	6	25,181	9	1,696	3	18	0.03%
CUYAHOGA COUNTY PROSECUTING ATTORNEY	485,540	256,506	293	208,107	230	20,334	70	593	0.12%
COUNTY COUNCIL DISTRICT 2	44,047	25,996	9	16,069	2	1,969	2	13	0.03%
COUNTY COUNCIL DISTRICT 4	29,749	15,279	0	13,532	0	938	0	0	0.00%
COUNTY COUNCIL DISTRICT 6	32,740	17,140	0	14,800	0	800	0	0	0.00%
COUNTY COUNCIL DISTRICT 8	33,372	18,214	0	13,286	0	1,872	0	0	0.00%
COUNTY COUNCIL DISTRICT 10	39,508	20,144	0	17,435	0	1,929	0	0	0.00%
STATE BOARD OF EDUCATION DISTRICT 5	103,178	53,975	28	46,372	37	2,764	2	67	0.06%
STATE BOARD OF EDUCATION DISTRICT 11	306,646	163,839	312	128,283	232	13,928	52	596	0.19%
SUP CRT JUSTICE ST OF OH FTC 1/1/2013	442,381	228,912	160	196,173	128	16,978	30	318	0.07%
SUP CRT JUSTICE ST OF OH FTC 1/2/2013	416,144	214,581	100	185,323	105	16,012	23	228	0.05%
SUP CRT JUSTICE ST OF OH UTE 12/31/2014	442,441	232,461	191	192,098	147	17,499	45	383	0.09%
8TH DIST COURT OF APPEALS FTC 1/1/2013	301,007	156,159	0	132,623	0	12,225	0	0	0.00%
8TH DIST COURT OF APPEALS FTC 1/2/2013	428,645	220,929	161	191,329	177	16,017	32	370	0.09%
8TH DIST COURT OF APPEALS FTC 1/3/2013	295,809	152,502	0	131,753	0	11,554	0	0	0.00%
8TH DIST COURT OF APPEALS FTC 2/9/2013	295,875	151,938	0	132,322	0	11,615	0	0	0.00%
CRT OF COM PLEAS GEN DIV FTC 1/1/2013	271,118	138,482	0	121,886	0	10,750	0	0	0.00%
CRT OF COM PLEAS GEN DIV FTC 1/2/2013	267,240	134,552	0	122,329	0	10,359	0	0	0.00%
CRT OF COM PLEAS GEN DIV FTC 1/3/2013	389,810	196,552	333	177,922	277	14,667	59	669	0.17%
CRT OF COM PLEAS GEN DIV FTC 1/4/2013	296,121	151,075	0	133,534	0	11,512	0	0	0.00%
CRT OF COM PLEAS GEN DIV FTC 1/5/2013	264,213	133,214	0	120,905	0	10,094	0	0	0.00%
CRT OF COM PLEAS GEN DIV FTC 1/6/2013	368,562	185,117	147	169,959	138	13,180	21	306	0.08%
CRT OF COM PLEAS GEN DIV FTC 1/7/2013	392,062	198,991	235	178,569	188	14,044	35	458	0.12%
CRT OF COM PLEAS GEN DIV FTC 1/8/2013	266,840	134,651	0	122,016	0	10,173	0	0	0.00%
CRT OF COM PLEAS GEN DIV FTC 1/9/2013	260,246	130,221	0	120,065	0	9,960	0	0	0.00%
CRT OF COM PLEAS GEN DIV FTC 1/10/2013	398,730	202,042	238	181,384	215	14,813	38	491	0.12%

6- Bay Village Charter Amendment - 13.3 7,880 4,569 1 3,108 2 200 0 3 3 0.04% 7- 8edford 01-B Local Option - GetGo 410 207 0 186 0 17 0 0 0 0.00% 8- Bedford 01-B Local Option - Walmart 398 204 0 180 0 13 1 1 1 0.25% 9- Bedford Heights Advisory Election 5,291 2,755 3 2,295 1 237 0 4 0.08% 10-Bedford Heights Advisory Election 5,291 2,755 3 2,295 1 237 0 4 0.08% 10-Bedford His Charter Amendment 5.01 4,852 2,553 3 2,076 0 210 0 3 0.06% 11- Bedford His Charter Amendment 5.02 4,772 2,556 1 2,044 0 201 0 0 1 0 1 0.02% 11- Bedford His Charter Amendment 5.02 4,772 2,556 1 2,044 0 201 0 0 1 0 1 0.02% 12- Bedford His Charter Amendment 6.03 4,902 2,579 1 2,102 1 1219 0 2 0.04% 13- Bedford His Charter Amendment 6.09 4,581 2,410 1 1,979 0 191 0 1 0 1 0.02% 14- Bedford His Charter Amendment 6.09 4,581 2,410 1 1,979 0 191 0 0 1 0.02% 14- Bedford His Charter Amendment 7.08 4,710 2,456 0 2,053 0 201 0 0 0 0.00% 15- Bedford His Charter Amendment 8.05 4,565 2,370 4 1,996 3 192 0 7 0 195 0 2 0.04% 16- Bedford His Charter Amendment 8.05 4,565 2,370 4 1,996 3 192 0 7 0 15% 17- Bedford His Charter Amendment 8.06 4,563 2,373 2 1,996 0 192 0 2 0 0.04% 18- Bedford His Charter Amendment 8.06 4,563 2,373 2 1,996 0 192 0 2 0.04% 18- Bedford His Charter Amendment 8.06 4,563 2,373 2 1,996 0 192 0 0 10 0 0.00% 19- Bedford His Charter Amelment 8.06 4,563 2,373 2 1,996 0 195 0 0 0 0 0.00% 19- Bedford His Charter Amelment 8.06 4,563 2,373 2 1,996 0 195 0 0 190 0 0 0.00% 19- Bedford His Charter Amelment 8.06 4,563 2,373 2 1,996 0 195 0 0 190 0 0 0.00% 19- Bedford His Charter Amelment 8.06 0 1,992 0 206 0 0 1 0.00% 19- Bedford His Charter Amelment 8.06 0 0.00% 19- Bedford His Charter Ame	Contest	Total Votes	Election Day	ED Over Votes	Absentee	ABS Over Votes	Other	Other Over Votes	Total Over Votes	%
CRIT OF COMP PLEAS GEN DIVITE 1/2/2015 387,379 196,775 122 176,311 118 14,225 28 28 0.08% CRIT OF COMP PLEAS GEN DIVITE 1/1/2017 385,410 196,023 114 175,5604 81 14,316 23 288 0.06% CRIT OF COMP PLEAS GEN DIVITE 1/1/2017 385,410 196,023 114 176,227 100 13,916 30 244 0.06% CRIT OF COMP PLEAS LIVE DIVITE 1/1/2013 385,084 201,123 117 179,429 96 14,266 23 256 0.06% CRIT OF COMP PLEAS LIVE DIVITE 1/1/2013 253,781 128,785 0 115,203 0 9,793 0 0 0.00% CRIT OF COMP PLEAS LIVE DIVITE 1/1/2013 253,781 128,785 0 115,203 0 9,793 0 0 0.00% CRIT OF COMP PLEAS LIVE DIVITE 1/1/2016 376,241 190,028 106 171,887 84 13,939 17 207 0.06% REMOKE PLANTER REVIEW COMMISSION 376,241 190,028 106 171,887 84 13,939 17 207 0.06% REMOKE PLANTER REVIEW COMMISSION 376,241 190,028 106 171,887 84 13,939 17 207 0.06% REMOKE PLANTER REVIEW COMMISSION 731 459 0 250 0 22 0 0 0 0.00% 153 0.00% 153 0.00% 153 0.00% 154 0.00% 154 0.00% 154 0.00% 154 0.00% 154 0.00% 154 0.00% 154 0.00% 154 0.00% 154 0.00% 154 0.00% 154 0.00% 154 0.00% 154 0.00% 154 0.00% 154 0.00% 154 0.00% 154 0.00% 154 0.00% 154 0.00% 154 0.00% 154 0.00% 154 0.00% 154 0.00% 154 0.00% 154 0.00% 154 0.00% 154 0.00% 154 0.00% 154 0.00% 154 0.00% 154 0.00% 154 0.00% 154 0.00% 154 0.00% 154 0.00% 154 0.00% 154 0.00% 154 0.00% 154 0.00% 154 0.00% 154 0.00% 154 0.00% 154 0.00% 154 0.00% 154 0.00% 154 0.00% 154 0.00% 154 0.00% 154 0.00% 154 0.00% 154 0.00% 154 0.00% 154 0.00% 154 0.00% 154 0.00% 154 0.00% 154 0.00% 154 0.00% 154 0.00% 154 0.00% 154 0.00% 154 0.00% 154 0.00% 154 0.00% 154 0.00% 154 0.00% 154 0.00% 154 0.00% 154 0.00% 154 0.00% 154 0.00% 154 0.00% 154 0.00% 154 0.00% 154 0.00% 154 0.00% 154 0.00% 154 0.00% 154 0.00% 154 0.00% 154 0.00% 154 0.00% 154 0.00% 154 0.00% 154 0.00% 154 0.00% 154 0.00% 154 0.00% 154 0.00% 154 0.00% 154 0.00% 154 0.00% 154 0.00% 154 0.00% 154 0.00% 154 0.00% 154 0.00% 154 0.00% 154 0.00% 154 0.00% 154 0.00% 154 0.00% 154 0.00% 154 0.00% 154 0.00% 154 0.00% 154 0.00% 154 0.00% 154 0.00% 154 0.00% 154 0.00% 154 0.00% 154 0.00% 154 0.00% 154 0.00% 154 0.00% 15	CRT OF COM PLEAS GEN DIV FTC 1/11/2013	264,654	132,053	0	122,684	0	9,917	0	0	0.00%
CRT OF COM PLEAS GEN DIV UTE 1/5/2015 389,581 199,423 134 175,604 81 14,316 23 238 0.06% CRT OF COM PLEAS GEN DIV UTE 1/1/2013 395,084 201,123 117 179,429 96 14,296 23 236 0.06% CRT OF COM PLEAS JUV DIV FC 1/1/2013 395,084 201,123 117 179,429 96 14,296 23 236 0.06% CRT OF COM PLEAS JUV DIV FC 1/1/2013 269,349 137,970 0 115,020 0 9,793 0 0 0 0.00% CRT OF COM PLEAS JUV DIV FC 1/1/2013 269,349 137,970 0 10,2917 0 10,462 0 0 0 0.00% CRT OF COM PLEAS JUV DIV FC 1/1/2013 269,349 137,970 0 10,2917 0 10,462 0 0 0 0.00% CRT OF COM PLEAS JUV DIV FC 1/1/201/2016 376,241 190,208 106 171,887 84 13,939 17 207 0.06% BROOK PABK CHARTER REVIEW COMMISSION 23,861 11,927 14 11,340 63 510 7 84 0.35% WOODMER CHARTER REVIEW COMMISSION 731 459 0 250 0 22 0 0 0 0.00% CRT OF COM PLEAS JUV DIV FC 1/1/201/2016 201,200 201,200 201,200 201,200 201,200 201,200 201,200 201,200 201,200 201,200 201,200 201,200 201,200 201,200 201,200 201,200 201,200 201,200 201,200 201,200 201,200 201,200 201,200 201,200 201,200 201,200 201,200 201,200 201,200 201,200 201,200 201,200 201,200 201,200 201,200 201,200 201,200 201,200 201,200 201,200 201,200 201,200 201,200 201,200 201,200 201,200 201,200 201,200 201,200 201,200 201,200 201,200 201,200 201,200 201,200 201,200 201,200 201,200 201,200 201,200 201,200 201,200 201,200 201,200 201,200 201,200 201,200 201,200 201,200 201,200 201,200 201,200 201,200 201,200 201,200 201,200 201,200 201,200 201,200 201,200 201,200 201,200 201,200 201,200 201,200 201,200 201,200 201,200 201,200 201,200 201,200 201,200 201,200 201,200 201,200 201,200 201,200 201,200 201,200 201,200 201,200 201,200 201,200 201,200 201,200 201,200 201,200 201,200 201,200 201,200 201,200 201,200 201,200 201,200 201,200 201,200 201,200 201,200 201,200 201,200 201,200 201,200 201,200 201,200 201,200 201,200 201,200 201,200 201,200 201,200 201,200 201,200 201,200 201,200 201,200 201,200 201,200 201,200 201,200 201,200 201,200 201,200 201,200 201,200 201,200 201,200 201,200 201,200 201,200 201,200 201,200 201,200 201,200 201,200 201,200 201,200 201,	CRT OF COM PLEAS GEN DIV FTC 1/12/2013	411,436	208,253	420	187,128	536	15,015	84	1,040	0.25%
CRT OF COM PLEAS GEN DW UTE 1/1/2017	CRT OF COM PLEAS GEN DIV UTE 1/2/2015	387,579	196,775	122	176,311	118	14,225	28	268	0.07%
ERT OF COM PLEAS JUV DIV FTC 1/1/2013 395,084 201,123 117 179,429 96 14,296 23 236 0.06% RTO FC COM PLEAS JUV DIV FTC 1/3/2013 269,349 137,970 0 10,0917 0 10,462 0 0 0.00% RTO FC COM PLEAS JUV DIV FTC 1/3/2013 269,349 137,970 0 10,0917 0 10,462 0 0 0.00% RTO FC COM PLEAS JUV DIV FTC 1/3/2013 269,349 137,970 1 10,0917 0 10,462 0 0 0.00% RTO FC COM PLEAS JUV DIV FTC 1/3/2013 269,349 137,970 1 10,0917 0 10,462 0 0 0.00% RET OF COM PLEAS JUV DIV FTC 1/3/2013 269,349 137,970 0 12,000 170,000 170,000 170,000 170,000 170,000 170,000 170,000 170,000 170,000 170,000 170,000 170,000 170,000 170,000 170,000 170,000 170,000 170,000 170,000 170,000 170,000 170,000 170,000 170,000 170,000 170,000 170,000 170,000 170,000 170,000 170,000 170,000 170,000 170,000 170,000 170,000 170,000 170,000 170,000 170,000 170,000 170,000 170,000 170,000 170,000 170,000 170,000 170,000 170,000 170,000 170,000 170,000 170,000 170,000 170,000 170,000 170,000 170,000 170,000 170,000 170,000 170,000 170,000 170,000 170,000 170,000 170,000 170,000 170,000 170,000 170,000 170,000 170,000 170,000 170,000 170,000 170,000 170,000 170,000 170,000 170,000 170,000 170,000 170,000 170,000 170,000 170,000 170,000 170,000 170,000 170,000 170,000 170,000 170,000 170,000 170,000 170,000 170,000 170,000 170,000 170,000 170,000 170,000 170,000 170,000 170,000 170,000 170,000 170,000 170,000 170,000 170,000 170,000 170,000 170,000 170,000 170,000 170,000 170,000 170,000 170,000 170,000 170,000 170,000 170,000 170,000 170,000 170,000 170,000 170,000 170,000 170,000 170,000 170,000 170,000 170,000 170,000 170,000 170,000 170,000 170,000 170,000 170,000 170,000 170,000 170,000 170,000 170,000 170,000 170,000 170,000 170,000 170,000 170,000 170,000 170,000 170,000 170,000 170,000 170,000 170,000 170,000 170,000 170,000 170,000 170,000 170,000 170,000 170,000 170,000 170,000 170,000 170,000 170,000 170,000 170,000 170,000 170,000 170,000 170,000 170,000 170,000 170,000 170,000 170,000 170,000 170,000 170,000 170,000 170,000 170,000 170,000 170,000 170,000 170,000 17	CRT OF COM PLEAS GEN DIV UTE 1/5/2015	389,581	199,423	134	175,604	81	14,316	23	238	0.06%
CRT OF COM PLEAS JUV DIV FTC 1/2/2013 253,781 128,785 0 115,003 0 9,793 0 0 0.00% RTO FC COM PLEAS JUV DIV FTC 1/3/2/2016 376,241 190,208 106 171,887 84 13,999 17 207 0.06% RTO FC COM PLEAS JUV DIV FTC 1/3/1/2016 376,241 190,208 106 171,887 84 13,999 17 207 0.06% RESTOR COM PLEAS JUV DIV FTC 1/3/1/2016 376,241 190,208 106 171,887 84 13,999 17 207 0.06% RESTOR COMMISSION 731 459 0 250 0 22 0 0 0 0.00% RESTOR COMMISSION 731 459 0 250 0 22 0 0 0 0.00% RESTOR COMMISSION 731 459 0 250 0 22 0 0 0 0.00% RESTOR COMMISSION 731 459 26,337 194 201,128 108 17,642 44 346 0.07% RESTOR COMMISSION 731 7270,162 141 212,427 127 18,428 32 300 0.06% 3 83,77 3 24 17 7 0.08% RESTOR COMMISSION 74 14 212,427 127 18,428 32 300 0.06% 3 83,77 3 24 17 7 0.08% RESTOR COMMISSION 75 184 84 3,296 1 211 0 5 0.06% SEA STOR COMMISSION 75 184 4 3,296 1 211 0 5 0.06% SEA STOR COMMISSION 75 184 4 3,296 1 211 0 5 0.06% SEA STOR COMMISSION 75 184 4 3,296 1 211 0 5 0.06% SEA STOR COMMISSION 75 184 4 3,296 1 211 0 5 0.06% SEA STOR COMMISSION 75 184 4 3,296 1 211 0 0 5 0.06% SEA STOR COMMISSION 75 184 4 3,296 1 211 0 0 5 0.06% SEA STOR COMMISSION 75 184 4 3,296 1 211 0 0 5 0.06% SEA STOR COMMISSION 75 184 4 3,296 1 211 0 0 5 0.06% SEA STOR COMMISSION 75 184 4 3,296 1 211 0 0 5 0.06% SEA STOR COMMISSION 75 184 5 0 0 0 0 0 0 0 0 0 0 0 0 0 0 0 0 0 0	CRT OF COM PLEAS GEN DIV UTE 1/1/2017	385,410	195,023	114	176,227	100	13,916	30	244	0.06%
CRT OF COM PLEAS JUV DIV ITE 1/23/12/1018 269,349 137,970 0 120,917 0 10,462 0 0 0.00% CRT OF COM PLEAS JUV DIV ITE 1/23/12/1018 376,241 190,208 106 178,387 84 13,939 17 207 0.06% BROOK PARK CHARTER REVIEW COMMISSION 23,861 11,927 14 11,340 63 510 7 84 0.35% WOODMERE CHARTER REVIEW COMMISSION 731 459 0 250 0 22 0 0 0 0.00% 1- State Issue 473,489 254,373 194 201,128 108 17,642 44 346 0.07% 1- State Issue 501,317 270,162 141 212,427 127 18,428 32 300 0.06% 3- Bay Village Charter Amendment -4.1 8,778 5,160 3 3,377 3 244 1 7 0.08% 1- Saby Village Charter Amendment -6.3 8,526 5,014 4 3,296 1 211 0 5 5 0.06% 5- Bay Village Charter Amendment -6.7 8,723 5,138 3 3,358 4 220 0 0 7 0.08% 6- Bay Village Charter Amendment -1.33 7,880 4,569 1 3,108 2 200 0 0 3 0.04% 7- Bedford 01-B Local Option - GetGo 410 207 0 186 0 17 0 0 0.00% 8- Bedford 01-B Local Option - Walmart 398 204 0 180 0 13 1 1 1 0.25% 9- Bedford 149 BLocal Option - Walmart 398 204 0 180 0 13 1 1 1 0.25% 1- Bedford 01-B Local Option - Walmart 398 204 0 180 0 13 1 1 1 0.25% 1- Bedford 01-B Local Option - Walmart 398 204 0 180 0 13 1 1 1 0.25% 1- Bedford 01-B Local Option - Walmart 398 204 1 0 180 0 13 1 1 1 0.02% 1- Bedford 145 Charter Amendment 5.0 4,852 2,563 3 2,295 1 237 0 4 0.08% 1- Bedford 145 Charter Amendment 5.0 4,852 2,563 3 2,295 1 237 0 4 0.08% 1- Bedford 145 Charter Amendment 5.0 4,772 2,526 1 2,004 0 201 0 1 1 0.02% 1- Bedford 145 Charter Amendment 5.0 4,772 2,526 1 2,004 0 201 0 1 0 1 0.02% 1- Bedford 145 Charter Amendment 6.0 4,581 2,440 1 1,996 0 191 0 1 1 0.02% 1- Bedford 145 Charter Amendment 6.0 4,581 2,440 1 1,996 0 191 0 1 1 0.02% 1- Bedford 145 Charter Amendment 6.0 4,563 2,370 4 1,996 0 192 0 2 0.04% 1- Bedford 145 Charter Amendment 8.0 4,563 2,370 4 1,996 0 192 0 2 0.04% 1- Bedford 145 Charter Amendment 8.0 4,563 2,370 4 1,996 0 192 0 2 0.04% 1- Bedford 145 Charter Amendment 8.0 4,563 2,373 2 1,996 0 192 0 2 0.04% 1- Bedford 145 Charter Amendment 8.0 4,563 2,373 2 1,996 0 192 0 0 0 0 0.00% 1- Bedford 145 Charter Amendment 8.0 4,563 2,373	CRT OF COM PLEAS JUV DIV FTC 1/1/2013	395,084	201,123	117	179,429	96	14,296	23	236	0.06%
CRT OF COM PLEAS JUV DIV UTE 12/31/2016 376.241 190.208 106 171.887 84 13,939 17 207 0.06% BBOOK PARK CHARTER REVIEW COMMISSION 23.861 11.927 14 11.340 63 510 7 84 0.35% WOODMERE CHARTER REVIEW COMMISSION 731 459 0 250 0 22 0 0 0.00% 1 5.10 18 18 19 10 250 10 22 0 0 0 0.00% 1 5.10 18 18 19 10 250 10 12 10 10 10 10 10 10 10 10 10 10 10 10 10	CRT OF COM PLEAS JUV DIV FTC 1/2/2013	253,781	128,785	0	115,203	0	9,793	0	0	0.00%
BROOK PARK CHARTER REVIEW COMMISSION  731	CRT OF COM PLEAS JUV DIV FTC 1/3/2013	269,349	137,970	0	120,917	0	10,462	0	0	0.00%
WOODMERE CHARTER REVIEW COMMISSION   731   459   0   250   0   22   0   0   0.00%	CRT OF COM PLEAS JUV DIV UTE 12/31/2016	376,241	190,208	106	171,887	84	13,939	17	207	0.06%
1State Issue	BROOK PARK CHARTER REVIEW COMMISSION	23,861	11,927	14	11,340	63	510	7	84	0.35%
2 - State Issue 501,317 270,162 141 212,427 127 18,428 32 300 0,06% 3 Bay Village Charter Amendment - 4.1 8,778 5,160 3 3,377 3 234 1 7 7 0,08% 4 Bay Village Charter Amendment - 6.7 8,273 5,138 3 3,378 4 220 0 7 7 0,08% 5 Bay Village Charter Amendment - 6.7 8,780 4,569 1 3,108 2 200 0 7 0 0,08% 6 Bay Village Charter Amendment - 13.3 7,880 4,569 1 3,108 2 200 0 0 3 0,04% 7 Bedford 01-8 Local Option - GetGo 410 207 0 186 0 17 0 0 0 0.00% 8 Bedford 01-B Local Option - GetGo 410 207 0 186 0 17 0 0 0 0.00% 9 Bedford 01-B Local Option - Walmart 398 204 0 180 0 13 1 1 1 0,05% 9 Bedford Heights Advisory Election 5,291 2,755 3 2,295 1 237 0 4 0.08% 10 Bedford His Charter Amendment 5.01 4,852 2,563 3 2,076 0 210 0 3 0.06% 11 Bedford His Charter Amendment 5.02 4,772 2,526 1 2,044 0 201 0 0 1 0 0 3 0.06% 12 Bedford His Charter Amendment 5.03 4,902 2,579 1 2,102 1 219 0 2 2 0.04% 12 Bedford His Charter Amendment 6.03 4,902 2,579 1 2,102 1 219 0 2 2 0.04% 14 Bedford His Charter Amendment 6.03 4,910 2,456 0 2,053 0 201 0 0 1 0 0 0.00% 15 Bedford His Charter Amendment 6.04 4,710 2,456 0 2,053 0 201 0 0 0 0 0.00% 15 Bedford His Charter Amendment 8.06 4,565 2,370 4 1,996 3 192 0 2 0 0 2 0.04% 17 Bedford His Charter Amendment 8.06 4,565 2,370 4 1,996 0 192 0 0 2 0 0.04% 17 Bedford His Charter Amendment 8.06 4,565 2,370 4 1,996 0 192 0 0 2 0.04% 17 Bedford His Charter Amendment 8.06 4,565 2,370 4 1,996 0 192 0 0 0 0 0 0.00% 19 Bedford His Charter Amendment 8.06 4,565 2,370 4 1,996 0 192 0 0 0 0 0 0.00% 19 Bedford His Charter Amendment 8.06 4,565 2,370 4 1,996 0 192 0 0 0 0 0 0 0 0 0 0 0 0 0 0 0 0 0 0 0	WOODMERE CHARTER REVIEW COMMISSION	731	459	0	250	0	22	0	0	0.00%
3- Bay Willage Charter Amendment -4.1	1 - State Issue	473,489	254,373	194	201,128	108	17,642	44	346	0.07%
4- Bay Village Charter Amendment -6.3  -8.526  -8.Bay Village Charter Amendment -6.7  -8.723  -8.Bay Village Charter Amendment -1.3.3  -8.Bay Village Charter -1.3.3  -9.Bay Village Charter -1.3.3  -1.Bay Village Charter -1.3.3  -1.Bay Village Charter -1.3.3  -1.Bay Village Charter -1.3.3  -1.Bay Village Charter -1.3.3	2 - State Issue	501,317	270,162	141	212,427	127	18,428	32	300	0.06%
5 - Bay Village Charter Amendment - 6.7 8,723 5,138 3 3,358 4 220 0 7 7 0.08% 6 - Bay Village Charter Amendment - 13.3 7,880 4,569 1 3,108 2 200 0 3 3 0.04% 7 - Bedford O1-B Local Option - GetGo 410 207 0 186 0 17 0 0 0 0.00% 8 - Bedford O1-B Local Option - Walmart 398 204 0 180 0 13 1 1 1 0.25% 10 0.08% 10 0.00% 11 0 0 0 0.00% 11 0 0 0 0.00% 11 0 0 0 0.00% 11 0 0 0 0.00% 11 0 0 0 0.00% 11 0 0 0 0 0.00% 10 0 0 0.00% 10 0 0 0 0.00% 10 0 0 0 0.00% 10 0 0 0 0 0.00% 10 0 0 0 0 0.00% 10 0 0 0 0 0 0.00% 10 0 0 0 0 0 0 0 0 0 0 0 0 0 0 0 0 0	3 - Bay Village Charter Amendment - 4.1	8,778	5,160	3	3,377	3	234	1	7	0.08%
6- Bay Village Charter Amendment - 13.3 7,880 4,569 1 3,108 2 200 0 3 3 0.04% 7- 8edford 01-B Local Option - GetGo 410 207 0 186 0 17 0 0 0 0.00% 8- Bedford 01-B Local Option - Walmart 398 204 0 180 0 13 1 1 1 0.25% 9- Bedford Heights Advisory Election 5,291 2,755 3 2,295 1 237 0 4 0.08% 10-Bedford Heights Advisory Election 5,291 2,755 3 2,295 1 237 0 4 0.08% 10-Bedford His Charter Amendment 5.01 4,852 2,553 3 2,076 0 210 0 3 0.06% 11- Bedford His Charter Amendment 5.02 4,772 2,556 1 2,044 0 201 0 0 1 0 1 0.02% 11- Bedford His Charter Amendment 5.02 4,772 2,556 1 2,044 0 201 0 0 1 0 1 0.02% 12- Bedford His Charter Amendment 6.03 4,902 2,579 1 2,102 1 1219 0 2 0.04% 13- Bedford His Charter Amendment 6.09 4,581 2,410 1 1,979 0 191 0 1 0 1 0.02% 14- Bedford His Charter Amendment 6.09 4,581 2,410 1 1,979 0 191 0 0 1 0.02% 14- Bedford His Charter Amendment 7.08 4,710 2,456 0 2,053 0 201 0 0 0 0.00% 15- Bedford His Charter Amendment 8.05 4,565 2,370 4 1,996 3 192 0 7 0 195 0 2 0.04% 16- Bedford His Charter Amendment 8.05 4,565 2,370 4 1,996 3 192 0 7 0 15% 17- Bedford His Charter Amendment 8.06 4,563 2,373 2 1,996 0 192 0 2 0 0.04% 18- Bedford His Charter Amendment 8.06 4,563 2,373 2 1,996 0 192 0 2 0.04% 18- Bedford His Charter Amendment 8.06 4,563 2,373 2 1,996 0 192 0 0 10 0 0.00% 19- Bedford His Charter Amelment 8.06 4,563 2,373 2 1,996 0 195 0 0 0 0 0.00% 19- Bedford His Charter Amelment 8.06 4,563 2,373 2 1,996 0 195 0 0 190 0 0 0.00% 19- Bedford His Charter Amelment 8.06 4,563 2,373 2 1,996 0 195 0 0 190 0 0 0.00% 19- Bedford His Charter Amelment 8.06 0 1,992 0 206 0 0 1 0.00% 19- Bedford His Charter Amelment 8.06 0 0.00% 19- Bedford His Charter Ame	4 - Bay Village Charter Amendment - 6.3	8,526	5,014	4	3,296	1	211	0	5	0.06%
7 - Bedford 01-B Local Option - GetGo 410 207 0 186 0 17 0 0 0.00% 8 - Bedford 01-B Local Option - Walmart 398 204 0 180 0 13 1 1 1 0.25% 9 - Bedford Heights Advisory Election 5,291 2,755 3 2,295 1 237 0 4 0.08% 10 - Bedford His Charter Amendment 5.01 4,852 2,563 3 2,076 0 210 0 3 0.05% 11 - Bedford Hts Charter Amendment 5.02 4,772 2,526 1 2,044 0 201 0 1 0 1 0 0 2 1 0.02% 12 - Bedford Hts Charter Amendment 5.03 4,902 2,579 1 2,102 1 219 0 2 0.04% 13 - Bedford Hts Charter Amendment 6.03 4,902 2,579 1 2,102 1 219 0 2 0.04% 13 - Bedford Hts Charter Amendment 6.09 4,581 2,410 1 1,979 0 191 0 1 0 0 1 0.02% 14 - Bedford Hts Charter Amendment 6.09 4,581 2,410 1 1,979 0 191 0 0 1 0 0.00% 15 - Bedford Hts Charter Amendment 7.08 4,710 2,456 0 2,053 0 201 0 0 0 0.00% 15 - Bedford Hts Charter Amendment 7.09 4,713 2,448 1 2,065 1 198 0 2 0 0.04% 16 - Bedford Hts Charter Amendment 8.05 4,565 2,370 4 1,996 3 192 0 7 0.15% 17 - Bedford Hts Charter Amendment 8.05 4,565 2,370 4 1,996 0 192 0 2 0.04% 18 - Bedford Hts Charter Amendment 8.06 4,563 2,373 2 1,996 0 192 0 0 2 0.00% 18 - Bedford Hts Charter Amendment 8.06 4,563 2,373 2 1,996 0 192 0 0 0 0 0.00% 18 - Bedford Hts Charter Am-Review Com 4,513 2,343 0 1,995 0 195 0 195 0 0 0 0.00% 19 - Bedford Hts Charter Am-Review Com 4,513 2,343 0 1,995 0 195 0 195 0 0 0 0.00% 19 - Bedford Hts Charter Am-Review Com 4,659 2,444 1 2,009 0 205 0 195 0 0 1 0.00% 19 - Bedford Hts Charter Am-Review Com 4,659 2,444 1 2,009 0 205 0 195 0 0 0 0.00% 19 - Bedford Hts Charter Am-Supervision 4,634 2,436 0 1,992 0 206 0 0 0 0.00% 19 - Bedford Hts Charter Am-Supervision 4,634 2,436 0 1,992 0 206 0 0 0 0.00% 19 - Bedford Hts Charter Am-Supervision 4,634 2,436 0 1,992 0 206 0 0 0 0.00% 19 0 0 0.00% 19 0 0 0 0.00% 19 0 0 0 0.00% 19 0 0 0 0.00% 19 0 0 0 0.00% 19 0 0 0 0.00% 19 0 0 0 0.00% 19 0 0 0 0.00% 19 0 0 0 0.00% 19 0 0 0 0.00% 19 0 0 0 0.00% 19 0 0 0 0 0.00% 19 0 0 0 0.00% 19 0 0 0 0.00% 19 0 0 0 0 0.00% 19 0 0 0 0 0.00% 19 0 0 0 0 0.00% 19 0 0 0 0 0.00% 19 0 0 0 0 0.00% 19 0 0 0 0 0 0 0 0 0 0 0 0 0	5 - Bay Village Charter Amendment - 6.7	8,723	5,138	3	3,358	4	220	0	7	0.08%
8- Bedford 01-B Local Option - Walmart 398 204 0 180 0 13 1 1 0.25% 9- Bedford Heights Advisory Election 5,291 2,755 3 2,295 1 237 0 4 0.08% 10-Bedford Heights Advisory Election 0 3 0.06% 11 - Bedford His Charter Amendment 5.01 4,852 2,563 3 2,2076 0 210 0 3 0.06% 11 - Bedford His Charter Amendment 5.02 4,772 2,526 1 2,044 0 201 0 1 0 1 0.02% 11 - Bedford His Charter Amendment 6.03 4,902 2,579 1 2,102 1 219 0 2 0 0.04% 13 Bedford His Charter Amendment 6.09 4,581 2,410 1 1,979 0 191 0 1 0 0 1 0.02% 14 Bedford His Charter Amendment 6.09 4,581 2,410 1 1,979 0 191 0 0 1 0 0 0.00% 15 - Bedford His Charter Amendment 7.08 4,710 2,456 0 2,053 0 201 0 0 0 0 0 0.00% 15 - Bedford His Charter Amendment 7.09 4,713 2,448 1 2,065 1 198 0 2 0 0 7 0.15% 15 Bedford His Charter Amendment 8.05 4,565 2,370 4 1,996 3 192 0 7 0.15% 17 Bedford His Charter Amendment 8.05 4,563 2,373 2 1,996 0 192 0 7 0.15% 18 - Bedford His Charter Amendment 8.06 4,563 2,373 2 1,996 0 192 0 2 0 0.04% 18 - Bedford His Charter Amendment 8.06 4,563 2,373 2 1,996 0 192 0 2 0 0.00% 18 - Bedford His Charter Amendment 8.06 4,563 2,373 2 1,996 0 192 0 1 0 0 0.00% 18 - Bedford His Charter Amendment 8.06 4,563 2,373 2 1,996 0 192 0 1 0 0 0.00% 18 - Bedford His Charter Amendment 8.06 4,563 2,373 2 1,996 0 192 0 0 205 0 1 0.00% 19 - Bedford His Charter Amendment 8.06 4,563 2,343 0 1,975 0 195 0 0 0 0.00% 18 - Bedford His Charter Amendment 8.06 4,563 2,343 0 1,975 0 195 0 0 0 0 0.00% 19 - Bedford His Charter Amendment 8.06 4,563 2,344 1 2,009 0 205 0 1 0.00% 19 0 0.00% 19 - Bedford His Charter Amendment 8.06 4,563 2,343 0 1,975 0 195 0 0 19 0 0 0.00% 19 0 0 0.00% 19 0 0 0 0.00% 19 0 0 0 0.00% 19 0 0 0 0.00% 19 0 0 0 0.00% 19 0 0 0 0 0.00% 19 0 0 0 0 0.00% 19 0 0 0 0 0.00% 19 0 0 0 0 0.00% 19 0 0 0 0 0 0.00% 19 0 0 0 0 0 0 0 0 0 0 0 0 0 0 0 0 0 0	· · ·	7,880	4,569	1	3,108	2	200	0	3	0.04%
9 - Bedford Heights Advisory Election 5,291 2,755 3 2,295 1 237 0 4 0.08% 10 - Bedford His Charter Amendment 5.01 4,852 2,563 3 2,076 0 210 0 3 0.06% 11 Bedford His Charter Amendment 5.02 4,772 2,526 1 2,044 0 201 0 1 1 0.02% 12 Bedford His Charter Amendment 6.03 4,902 2,579 1 2,102 1 219 0 2 2 0.04% 13 Bedford His Charter Amendment 6.09 4,581 2,410 1 1,979 0 191 0 1 1 0.02% 14 Bedford His Charter Amendment 6.09 4,581 2,410 1 1,979 0 191 0 0 1 0 0.00% 15 Bedford His Charter Amendment 7.08 4,710 2,456 0 2,053 0 201 0 0 0 0 0.00% 15 Bedford His Charter Amendment 7.08 4,713 2,448 1 2,065 1 198 0 2 0 0 7 0.15% 17 Bedford His Charter Amendment 8.05 4,565 2,370 4 1,996 3 192 0 7 0 195 0 0 2 0.04% 18 Bedford His Charter Amendment 8.05 4,565 2,370 4 1,996 3 192 0 7 0 1.5% 17 Bedford His Charter Amendment 8.06 4,563 2,373 2 1,996 0 192 0 2 0 0 2 0.04% 18 Bedford His Charter Amendment 8.06 4,563 2,373 2 1,996 0 195 0 0 19 0 0 0.00% 19 Bedford His Charter Amendment 8.06 4,563 2,373 2 1,996 0 195 0 0 19 0 0 0.00% 19 Bedford His Charter Amendment 8.06 4,563 2,373 2 1,996 0 195 0 0 19 0 0 0.00% 19 Bedford His Charter Amendment 8.06 4,563 2,373 2 1,996 0 195 0 0 19 0 0 0.00% 19 Bedford His Charter Amendment 8.06 4,563 2,373 2 1,996 0 195 0 0 195 0 0 0 0.00% 19 Bedford His Charter Amendment 8.06 4,563 2,343 0 1,975 0 195 0 0 195 0 0 0 0.00% 10 0.00% 10 0.00% 10 0.00% 10 0.00% 10 0.00% 10 0.00% 10 0.00% 10 0.00% 10 0.00% 10 0.00% 10 0.00% 10 0.00% 10 0.00% 10 0.00% 10 0.00% 10 0.00% 10 0.00% 10 0.00% 10 0.00% 10 0.00% 10 0.00% 10 0.00% 10 0.00% 10 0.00% 10 0.00% 10 0.00% 10 0.00% 10 0.00% 10 0.00% 10 0.00% 10 0.00% 10 0.00% 10 0.00% 10 0.00% 10 0.00% 10 0.00% 10 0.00% 10 0.00% 10 0.00% 10 0.00% 10 0.00% 10 0.00% 10 0.00% 10 0.00% 10 0.00% 10 0.00% 10 0.00% 10 0.00% 10 0.00% 10 0.00% 10 0.00% 10 0.00% 10 0.00% 10 0.00% 10 0.00% 10 0.00% 10 0.00% 10 0.00% 10 0.00% 10 0.00% 10 0.00% 10 0.00% 10 0.00% 10 0.00% 10 0.00% 10 0.00% 10 0.00% 10 0.00% 10 0.00% 10 0.00% 10 0.00% 10 0.00% 10 0.00% 10 0.00% 10 0.00% 10 0.00% 10 0.00% 10 0.0	7 - Bedford 01-B Local Option - GetGo	410		0		0	17	0	0	0.00%
10 - Bedford Hts Charter Amendment 5.01	·	398	204	0	180	0	13	1	1	0.25%
10 - Bedford Hts Charter Amendment 5.01	9 - Bedford Heights Advisory Election	5,291	2,755	3	2,295	1		0	4	0.08%
11 - Bedford Hts Charter Amendment 5.02 4,772 2,526 1 2,044 0 201 0 1 0.02% 1 0.02% 1 2 - Bedford Hts Charter Amendment 6.03 4,902 2,579 1 2,102 1 219 0 2 2 0.04% 1 3 Bedford Hts Charter Amendment 6.09 4,581 2,410 1 1,979 0 191 0 11 0.02% 1 4 - Bedford Hts Charter Amendment 7.08 4,710 2,456 0 2,053 0 201 0 0 0 0 0 0.00% 1 5 - Bedford Hts Charter Amendment 7.08 4,713 2,448 1 2,065 1 198 0 2 0 0 7 0.05% 1 5 - Bedford Hts Charter Amendment 7.08 4,713 2,448 1 2,065 1 198 0 2 0 0 7 0.05% 1 5 - Bedford Hts Charter Amendment 8.05 4,565 2,370 4 1,996 3 192 0 7 0.15% 1 7 - Bedford Hts Charter Amendment 8.06 4,563 2,373 2 1,996 0 192 0 2 0.04% 1 8 - Bedford Hts Charter Amendment 8.06 4,563 2,373 2 1,996 0 192 0 0 2 0.00% 1 9 - Bedford Hts Charter Amendment 8.06 4,563 2,373 2 1,996 0 195 0 0 19 0 0 0 0.00% 1 - Bedford Hts Charter Am - Review Com 4,513 2,343 0 1,975 0 195 0 0 1 0 0 0.00% 1 - Bedford Hts Charter Am - Naming 4,785 2,444 1 2,009 0 0 205 0 1 1 0.02% 1 0.02% 1 - Bedford Hts Charter Am - Naming 4,785 2,444 1 2,009 0 0 205 0 1 1 0.02% 1 0.00% 1 - Bedford Hts Charter Am - Naming 4,785 2,484 2 2,086 0 213 0 0 2 0 0 0 0 0.00% 1 - Bedford Hts Charter Am - Supervision 4,634 2,436 0 1,992 0 206 0 0 0 0 0.00% 1 0.00% 1 - Bedford Hts Charter Am - Supervision 4,634 2,436 0 1,992 0 206 0 0 0 0 0.00% 1 0.00% 1 0.00% 1 0.00% 1 0.00% 1 0.00% 1 0.00% 1 0.00% 1 0.00% 1 0.00% 1 0.00% 1 0.00% 1 0.00% 1 0.00% 1 0.00% 1 0.00% 1 0.00% 1 0.00% 1 0.00% 1 0.00% 1 0.00% 1 0.00% 1 0.00% 1 0.00% 1 0.00% 1 0.00% 1 0.00% 1 0.00% 1 0.00% 1 0.00% 1 0.00% 1 0.00% 1 0.00% 1 0.00% 1 0.00% 1 0.00% 1 0.00% 1 0.00% 1 0.00% 1 0.00% 1 0.00% 1 0.00% 1 0.00% 1 0.00% 1 0.00% 1 0.00% 1 0.00% 1 0.00% 1 0.00% 1 0.00% 1 0.00% 1 0.00% 1 0.00% 1 0.00% 1 0.00% 1 0.00% 1 0.00% 1 0.00% 1 0.00% 1 0.00% 1 0.00% 1 0.00% 1 0.00% 1 0.00% 1 0.00% 1 0.00% 1 0.00% 1 0.00% 1 0.00% 1 0.00% 1 0.00% 1 0.00% 1 0.00% 1 0.00% 1 0.00% 1 0.00% 1 0.00% 1 0.00% 1 0.00% 1 0.00% 1 0.00% 1 0.00% 1 0.00% 1 0.00% 1 0.00% 1 0.00% 1 0.00% 1 0.00% 1 0.00% 1 0.00% 1 0.00% 1 0.00% 1 0.00% 1	10 - Bedford Hts Charter Amendment 5.01	4,852	2,563	3	2,076	0	210	0	3	0.06%
13 - Bedford Hts Charter Amendment 6.09	11 - Bedford Hts Charter Amendment 5.02	4,772		1	2,044	0	201	0	1	0.02%
13 - Bedford Hts Charter Amendment 6.09	12 - Bedford Hts Charter Amendment 6.03	4,902	2,579	1	2,102	1	219	0	2	0.04%
14 - Bedford Hts Charter Amendment 7.08	13 - Bedford Hts Charter Amendment 6.09			1	1,979	0	191	0	1	0.02%
16 - Bedford Hts Charter Amendment 8.05       4,565       2,370       4       1,996       3       192       0       7       0.15%         17 - Bedford Hts Charter Amendment 8.06       4,563       2,373       2       1,996       0       192       0       2       0,04%         18 - Bedford Hts Charter Am - Review Com       4,513       2,343       0       1,975       0       195       0       0       0.00%         19 - Bedford Hts Charter Am - Review Com       4,659       2,444       1       2,009       0       205       0       1       0.02%         20 - Bedford Hts Charter Am - Sming       4,785       2,484       2       2,086       0       213       0       2       0.04%         21 - Bedford Hts Charter Am-Supervision       4,634       2,436       0       1,992       0       206       0       0       0.00%         22 - Berea Proposed Tax Levy (Renewal)       8,630       5,160       5       3,186       1       278       0       6       0.07%         24 - Bratenahl Tax Levy (Renewal)       911       465       0       427       0       19       0       0       0       0.0%         25 - Brecksville Proposed Ordinance       7,29	14 - Bedford Hts Charter Amendment 7.08	4,710	2,456	0	2,053	0	201	0	0	0.00%
16 - Bedford Hts Charter Amendment 8.05       4,565       2,370       4       1,996       3       192       0       7       0.15%         17 - Bedford Hts Charter Amendment 8.06       4,563       2,373       2       1,996       0       192       0       2       0,04%         18 - Bedford Hts Charter Am - Review Com       4,513       2,343       0       1,975       0       195       0       0       0.00%         19 - Bedford Hts Charter Am - Review Com       4,659       2,444       1       2,009       0       205       0       1       0.02%         20 - Bedford Hts Charter Am - Sming       4,785       2,484       2       2,086       0       213       0       2       0.04%         21 - Bedford Hts Charter Am-Supervision       4,634       2,436       0       1,992       0       206       0       0       0.00%         22 - Berea Proposed Tax Levy (Renewal)       8,630       5,160       5       3,186       1       278       0       6       0.07%         24 - Bratenahl Tax Levy (Renewal)       911       465       0       427       0       19       0       0       0       0.0%         25 - Brecksville Proposed Ordinance       7,29	15 - Bedford Hts Charter Amendment 7.09	4,713	2,448	1	2,065	1	198	0	2	0.04%
17 - Bedford Hts Charter Amendment 8.06	16 - Bedford Hts Charter Amendment 8.05		2,370	4	1,996	3	192	0	7	0.15%
19 - Bedford Hts Charter Am-Elect Com 4,659 2,444 1 2,009 0 205 0 1 0.02% 20 - Bedford Hts Charter Am - Naming 4,785 2,484 2 2,086 0 213 0 2 0.04% 21 - Bedford Hts Charter Am - Supervision 4,634 2,436 0 1,992 0 206 0 0 0 0.00% 22 - Berea Proposed Tax Levy (Renewal) 8,630 5,160 5 3,186 1 278 0 6 0.07% 23 - Berea Proposed Ch Amendment 13.6a 7,495 4,392 3 2,887 1 212 0 4 0.05% 24 - Bracksville Proposed Ordinance 7,294 3,826 0 3,333 3 129 0 0 0 0 0 0.00% 25 - Brecksville Proposed Ordinance 7,294 3,826 0 3,333 3 129 3 6 0.08% 27 - Brecksville Proposed Ch Am 11.02 9,653 351 0 269 1 130 0 1 0.16% 28 - Broadview Hts Proposed Ch Am 11.02 9,653 4,842 3 4,557 1 250 0 4 0.04% 29 - Broadview Hts Charter Amendment 9,659 4,869 2 4,530 4 253 1 7 0 0.00% 30 - Broadview Hts.1-A Local Liquor Opt 810 396 0 400 0 14 0 0 0 0.00% 32 - Brook Park Ch Am 8.04 & 8.05 8,231 4,825 2 3,174 3 227 0 5 5 0.06%	17 - Bedford Hts Charter Amendment 8.06	4,563	2,373	2	1,996	0	192	0	2	0.04%
20 - Bedford Hts Charter Am - Naming 4,785 2,484 2 2,086 0 213 0 2 0.04% 21 - Bedford Hts Charter Am-Supervision 4,634 2,436 0 1,992 0 206 0 0 0 0.00% 22 - Berea Proposed Tax Levy (Renewal) 8,630 5,160 5 3,186 1 278 0 6 0.07% 23 - Berea Proposed Ch Amendment 13.6a 7,495 4,392 3 2,887 1 212 0 4 0.05% 24 - Bratenahl Tax Levy (Renewal) 911 465 0 427 0 19 0 0 0 0.00% 25 - Brecksville Proposed Ordinance 7,294 3,826 0 3,333 3 129 3 6 0.08% 26 - Brecksville Proposed Ordinance 7,193 3,756 1 3,305 1 130 0 2 0 2 0.03% 27 - Brecksville - G Local Liquor Option 635 351 0 269 1 14 0 1 0.16% 28 - Broadview Hts Proposed Ch Am 11.02 9,653 4,842 3 4,557 1 250 0 4 253 1 7 0.07% 29 - Broadview Hts Charter Amendment 9,659 4,869 2 4,530 4 253 1 7 0 0.00% 30 - Broadview Hts.1-A Local Liquor Opt 810 396 0 400 0 14 0 0 0 0.00% 32 - Brook Park Ch Am 8.04 & 8.05 8,231 4,825 2 3,174 3 227 0 5 5 0.06%	18 - Bedford Hts Charter Am - Review Com	4,513	2,343	0	1,975	0	195	0	0	0.00%
21 - Bedford Hts Charter Am-Supervision       4,634       2,436       0       1,992       0       206       0       0       0.00%         22 - Berea Proposed Tax Levy (Renewal)       8,630       5,160       5       3,186       1       278       0       6       0.07%         23 - Berea Proposed Ch Amendment 13.6a       7,495       4,392       3       2,887       1       212       0       4       0.05%         24 - Bratenahl Tax Levy (Renewal)       911       465       0       427       0       19       0       0       0.00%         25 - Brecksville Proposed Ordinance       7,294       3,826       0       3,333       3       129       3       6       0.08%         26 - Brecksville Zoning Amendment       7,193       3,756       1       3,305       1       130       0       2       0.03%         27 - Brecksville - G Local Liquor Option       635       351       0       269       1       14       0       1       0.16%         28 - Broadview Hts Charter Amendment       9,653       4,842       3       4,557       1       250       0       4       0.04%         29 - Broadview Hts.1-A Local Liquor Opt       810       396	19 - Bedford Hts Charter Am-Elect Com	4,659	2,444	1	2,009	0	205	0	1	0.02%
22 - Berea Proposed Tax Levy (Renewal)       8,630       5,160       5       3,186       1       278       0       6       0.07%         23 - Berea Proposed Ch Amendment 13.6a       7,495       4,392       3       2,887       1       212       0       4       0.05%         24 - Bratenahl Tax Levy (Renewal)       911       465       0       427       0       19       0       0       0.00%         25 - Brecksville Proposed Ordinance       7,294       3,826       0       3,333       3       129       3       6       0.08%         26 - Brecksville Zoning Amendment       7,193       3,756       1       3,305       1       130       0       2       0.03%         27 - Brecksville - G Local Liquor Option       635       351       0       269       1       14       0       1       0.16%         28 - Broadview Hts Proposed Ch Am 11.02       9,653       4,842       3       4,557       1       250       0       4       0.04%         29 - Broadview Hts Charter Amendment       9,659       4,869       2       4,530       4       253       1       7       0.07%         30 - Broadview Hts.1-A Local Liquor Op       810       396       <	20 - Bedford Hts Charter Am - Naming	4,785	2,484	2	2,086	0	213	0	2	0.04%
23 - Berea Proposed Ch Amendment 13.6a 7,495 4,392 3 2,887 1 212 0 4 0.05% 24 - Bratenahl Tax Levy (Renewal) 911 465 0 427 0 19 0 0 0.00% 25 - Brecksville Proposed Ordinance 7,294 3,826 0 3,333 3 129 3 6 0.08% 26 - Brecksville Zoning Amendment 7,193 3,756 1 3,305 1 130 0 2 0.03% 27 - Brecksville - G Local Liquor Option 635 351 0 269 1 14 0 0 1 0.16% 28 - Broadview Hts Proposed Ch Am 11.02 9,653 4,842 3 4,557 1 250 0 4 0.04% 29 - Broadview Hts Charter Amendment 9,659 4,869 2 4,530 4 253 1 7 0.07% 30 - Broadview Hts.1-A Local Liquor Op 810 396 0 400 0 14 0 0 0 0.00% 32 - Brook Park Ch Am 8.04 & 8.05 8,231 4,825 2 3,174 3 227 0 5 5 0.06%	21 - Bedford Hts Charter Am-Supervision		2,436	0	1,992	0		0	0	0.00%
24 - Bratenahl Tax Levy (Renewal)       911       465       0       427       0       19       0       0       0.00%         25 - Brecksville Proposed Ordinance       7,294       3,826       0       3,333       3       129       3       6       0.08%         26 - Brecksville Zoning Amendment       7,193       3,756       1       3,305       1       130       0       2       0.03%         27 - Brecksville - G Local Liquor Option       635       351       0       269       1       14       0       1       0.16%         28 - Broadview Hts Proposed Ch Am 11.02       9,653       4,842       3       4,557       1       250       0       4       0.04%         29 - Broadview Hts Charter Amendment       9,659       4,869       2       4,530       4       253       1       7       0.07%         30 - Broadview Hts.1-A Local Liquor Op       810       396       0       400       0       14       0       0       0.00%         32 - Brook Park Ch Am 8.04 & 8.05       8,231       4,825       2       3,174       3       227       0       5       0.06%	22 - Berea Proposed Tax Levy (Renewal)	8,630	5,160	5	3,186	1	278	0	6	0.07%
24 - Bratenahl Tax Levy (Renewal)       911       465       0       427       0       19       0       0       0.00%         25 - Brecksville Proposed Ordinance       7,294       3,826       0       3,333       3       129       3       6       0.08%         26 - Brecksville Zoning Amendment       7,193       3,756       1       3,305       1       130       0       2       0.03%         27 - Brecksville - G Local Liquor Option       635       351       0       269       1       14       0       1       0.16%         28 - Broadview Hts Proposed Ch Am 11.02       9,653       4,842       3       4,557       1       250       0       4       0.04%         29 - Broadview Hts Charter Amendment       9,659       4,869       2       4,530       4       253       1       7       0.07%         30 - Broadview Hts.1-A Local Liquor Op       810       396       0       400       0       14       0       0       0.00%         32 - Brook Park Ch Am 8.04 & 8.05       8,231       4,825       2       3,174       3       227       0       5       0.06%	23 - Berea Proposed Ch Amendment 13.6a	7,495	4,392	3	2,887	1	212	0	4	0.05%
26 - Brecksville Zoning Amendment       7,193       3,756       1       3,305       1       130       0       2       0.03%         27 - Brecksville - G Local Liquor Option       635       351       0       269       1       14       0       1       0.16%         28 - Broadview Hts Proposed Ch Am 11.02       9,653       4,842       3       4,557       1       250       0       4       0.04%         29 - Broadview Hts Charter Amendment       9,659       4,869       2       4,530       4       253       1       7       0.07%         30 - Broadview Hts.1-A Local Liquor Op       810       396       0       400       0       14       0       0       0.00%         32 - Brook Park Ch Am 8.04 & 8.05       8,231       4,825       2       3,174       3       227       0       5       0.06%	24 - Bratenahl Tax Levy (Renewal)	· · · · · · · · · · · · · · · · · · ·	·	0	· · · · · · · · · · · · · · · · · · ·	0	19	0	0	0.00%
26 - Brecksville Zoning Amendment       7,193       3,756       1       3,305       1       130       0       2       0.03%         27 - Brecksville - G Local Liquor Option       635       351       0       269       1       14       0       1       0.16%         28 - Broadview Hts Proposed Ch Am 11.02       9,653       4,842       3       4,557       1       250       0       4       0.04%         29 - Broadview Hts Charter Amendment       9,659       4,869       2       4,530       4       253       1       7       0.07%         30 - Broadview Hts.1-A Local Liquor Op       810       396       0       400       0       14       0       0       0.00%         32 - Brook Park Ch Am 8.04 & 8.05       8,231       4,825       2       3,174       3       227       0       5       0.06%	25 - Brecksville Proposed Ordinance	7,294	3,826	0	3,333	3	129	3	6	0.08%
27 - Brecksville - G Local Liquor Option     635     351     0     269     1     14     0     1     0.16%       28 - Broadview Hts Proposed Ch Am 11.02     9,653     4,842     3     4,557     1     250     0     4     0.04%       29 - Broadview Hts Charter Amendment     9,659     4,869     2     4,530     4     253     1     7     0.07%       30 - Broadview Hts.1-A Local Liquor Op     810     396     0     400     0     14     0     0     0.00%       32 - Brook Park Ch Am 8.04 & 8.05     8,231     4,825     2     3,174     3     227     0     5     0.06%	·	7,193		1	<u> </u>	1	130	0	2	0.03%
28 - Broadview Hts Proposed Ch Am 11.02       9,653       4,842       3       4,557       1       250       0       4       0.04%         29 - Broadview Hts Charter Amendment       9,659       4,869       2       4,530       4       253       1       7       0.07%         30 - Broadview Hts.1-A Local Liquor Op       810       396       0       400       0       14       0       0       0.00%         32 - Brook Park Ch Am 8.04 & 8.05       8,231       4,825       2       3,174       3       227       0       5       0.06%				0				0	1	
29 - Broadview Hts Charter Amendment       9,659       4,869       2       4,530       4       253       1       7       0.07%         30 - Broadview Hts.1-A Local Liquor Op       810       396       0       400       0       14       0       0       0.00%         32 - Brook Park Ch Am 8.04 & 8.05       8,231       4,825       2       3,174       3       227       0       5       0.06%		9,653	4,842	3	4,557		250	0	4	
30 - Broadview Hts.1-A Local Liquor Op       810       396       0       400       0       14       0       0       0.00%         32 - Brook Park Ch Am 8.04 & 8.05       8,231       4,825       2       3,174       3       227       0       5       0.06%	·									
32 - Brook Park Ch Am 8.04 & 8.05 8,231 4,825 2 3,174 3 227 0 5 0.06%		· · · · · · · · · · · · · · · · · · ·	· · · · · · · · · · · · · · · · · · ·	0				0	0	
	, ,			-						
	33 - Brook Park Ch Am 12, 15 & 16.02	•			· ·					

Contest	Total Votes	Election Day	ED Over Votes	Absentee	ABS Over Votes	Other	Other Over Votes	Total Over Votes	%
34 - Brook Park -03- B Local Option	690	389	0	278	0	23	0	0	0.00%
35 - Brooklyn 00- G Local Liquor Option	617	338	0	267	0	12	0	0	0.00%
36 - Brooklyn Hts Charter Amendment 7.02	763	427	0	319	0	17	0	0	0.00%
37 - Chagrin Falls Proposed Income Tax	2,397	1,409	1	909	0	78	0	1	0.04%
119 - Cleveland Charter Amendment	121,432	67,271	51	47,103	24	6,971	12	87	0.07%
38 - Cleveland-03- P Local Liquor Option	390	242	0	120	1	27	0	1	0.26%
39 - Cleveland 04- E Local Liquor Option	413	176	0	210	1	26	0	1	0.24%
40 - Cleveland-06- U Local Liquor Option	85	45	0	38	0	2	0	0	0.00%
41 - Cleveland-07- U Local Liquor Option	260	139	0	101	0	20	0	0	0.00%
42 - Cleveland-08- R Local Liquor Option	83	22	0	54	0	7	0	0	0.00%
43 - Cleveland-11- G Local Liquor Option	569	306	0	237	0	26	0	0	0.00%
44 - Cleveland-12- M Local Liquor Option	667	369	0	271	0	27	0	0	0.00%
45 - Cuyahoga Hts Ch Am Clerk/Fin. Dir.	315	189	0	122	0	4	0	0	0.00%
46 - Cuyahoga Hts Ch Am Stormwater	312	183	1	123	0	5	0	1	0.32%
47 - Cuyahoga Hts Ch Am Council Terms	317	189	0	122	0	6	0	0	0.00%
48 - East Cleve Referendum (by Petition)	6,995	3,618	14	2,933	3	425	2	19	0.27%
49 - East Cleve Charter Amend - 115	6,333	3,160	2	2,792	1	377	1	4	0.06%
50 - Euclid-02- C Local Liquor Option	308	170	0	131	0	7	0	0	0.00%
51 - Euclid-02- C Local Liquor Op Sunday	307	168	0	132	0	7	0	0	0.00%
52 - Fairview Park Zoning Amendment	8,033	4,477	0	3,353	1	202	0	1	0.01%
53 - Garfield Hts Charter Amend Sec 3	10,005	5,378	5	4,254	3	363	2	10	0.10%
54 - Garfield Hts Charter Amend Sec 60	11,623	6,422	16	4,760	2	422	1	19	0.16%
55 - Garfield Heights Zoning Amendment	10,334	5,589	4	4,370	0	370	1	5	0.05%
56 - Glenwillow Charter Amendment - 12	322	196	0	119	0	7	0	0	0.00%
57 - Highland Zoning Amendment - 13-2012	4,687	2,326	3	2,263	0	94	1	4	0.09%
58 - Highland Hts Zoning Amend - 23-2012	4,923	2,499	0	2,323	3	98	0	3	0.06%
59 - Independence Charter Amendment - 5	3,678	1,769	0	1,840	0	69	0	0	0.00%
60 - Independence-00- E Local Option	903	426	1	459	0	17	0	1	0.11%
61 - Lakewood Charter Amendment	18,975	11,709	1	6,422	1	841	1	3	0.02%
62 - Lakewood-04- G Local Liquor Option	380	265	0	90	0	25	0	0	0.00%
63 - Lyndhurst-02- B Local Liguor Option	618	360	1	240	0	16	1	2	0.32%
64 - Maple Hts Tax Levy (RE) - fire	10,612	5,824	10	4,283	2	493	0	12	0.11%
65 - Maple Hts Tax Levy - police	10,314	5,646	2	4,206	0	460	0	2	0.02%
66 - Maple Hts Charter Amendment - 18.3e	9,180	4,967	4	3,817	1	391	0	5	0.05%
67 - Middleburg Hts Charter Amendment	6,794	3,579	1	3,041	1	171	1	3	0.04%
68 - Moreland Hills Zoning Amendment	1,908	939	0	925	0	44	0	0	0.00%
69 - Newburgh Hts Proposed Ordinance	632	397	0	204	0	31	0	0	0.00%
70 - North Royalton Ch Amendment - 3f(1)	12,218	6,346	2	5,592	1	277	0	3	0.02%
71 - North Royalton Ch Amendment - 3f(2)	12,083	6,225	0	5,586	1	271	0	1	0.01%
72 - North Royalton Ch Amendment - 4b	12,829	6,649	4	5,885	1	290	0	5	0.04%
73 - North Royalton Ch Amendment - 12d	12,461	6,417	0	5,764	1	279	0	1	0.01%
74 - North Royalton Ch Amendment - 14a	12,918	6,685	1	5,933	3	296	0	4	0.03%
75 - Oakwood Charter Amendment	1,685	955	0	679	0	51	0	0	0.00%

Contest	Total Votes	Election Day	ED Over Votes	Absentee	ABS Over Votes	Other	Other Over Votes	Total Over Votes	%
76 - Olmsted Falls Char Amendment - 6.01	3,785	1,942	0	1,736	1	106	0	1	0.03%
77 - Olm Falls-02- A Local Liquor Option	501	280	0	209	0	12	0	0	0.00%
78 - Parma Tax Levy (Renewal)	34,328	19,119	10	14,168	4	1,025	2	16	0.05%
79 - Parma-07- B Local Liquor Option	633	322	0	297	0	14	0	0	0.00%
80 - Parma Hts Charter Amendment - 6.1	7,283	3,832	0	3,221	1	229	0	1	0.01%
81 - Parma Hts-04- A Local Liquor Option	656	327	0	317	0	12	0	0	0.00%
82 - Pepper Pike Charter Amendment	3,367	1,666	0	1,644	0	57	0	0	0.00%
83 - Richmond Hts Municipal Income Tax	5,402	2,754	0	2,425	3	219	1	4	0.07%
84 - Rocky River Ch Amendment 9.3 & 9.5	9,987	5,275	1	4,422	1	288	0	2	0.02%
85 - Seven Hills Tax Levy	6,561	3,078	1	3,325	2	155	0	3	0.05%
86 - Seven Hills Char Amendment 6.1, 6.2	5,798	2,650	0	3,021	1	126	0	1	0.02%
87 - Solon Charter Amendment 4.6	11,068	5,635	4	5,170	2	256	1	7	0.06%
88 - Solon Charter Amendment - 8.1	10,773	5,457	2	5,073	0	239	2	4	0.04%
89 - Solon Zoning Amendment - Pet Stores	11,160	5,689	1	5,211	2	254	3	6	0.05%
90 - Solon Zoning Amendment - C5 uses	10,645	5,440	2	4,962	0	241	0	2	0.02%
91 - Solon 06- B Local Liquor Option	967	483	0	459	0	25	0	0	0.00%
92 - South Euclid Charter Amendment 5.1	9,593	5,163	1	4,146	2	281	0	3	0.03%
93 - South Euclid Charter Amendment 9-B	10,198	5,510	4	4,367	5	312	0	9	0.09%
94 - Strongsville Tax Levy - Fire	23,382	11,927	5	10,886	6	558	0	11	0.05%
95 - Strongsville Tax Levy - Sewers	22,927	11,633	3	10,747	5	538	1	9	0.04%
96 - Strongsville Chart Amendment - 7.2	20,677	10,286	1	9,944	0	446	0	1	0.00%
98 - University Hts Chart Amendment 2.1	5,154	2,643	1	2,331	0	179	0	1	0.02%
99 - Walton Hills Income Tax (Increase)	1,432	842	0	563	0	27	0	0	0.00%
100 - Warrensville Hts Ch Amend - 8.2	5,849	2,929	1	2,622	1	296	0	2	0.03%
101 - Warrensville Hts 02- A Local Op	453	200	0	232	0	21	0	0	0.00%
102 - Westlake Zoning Amendment	15,217	8,136	3	6,668	6	404	0	9	0.06%
103 - Woodmere Charter Amendment - 6.2	364	230	0	115	0	19	0	0	0.00%
104 - Olmsted Twp A Local Liquor Option	566	261	0	289	0	16	0	0	0.00%
105 - Bay Village CSD Bond Issue	9,143	5,404	2	3,488	1	248	0	3	0.03%
106 - Brooklyn CSD Tax Levy (Renewal)	4,739	2,726	2	1,853	1	156	1	4	0.08%
107 - Cleveland CSD Tax Levy (Addition)	146,897	83,522	108	54,373	41	8,829	24	173	0.12%
108 - Cleve-Cuy Cnty Port Auth Tax Levy	526,193	285,574	170	220,328	107	19,981	33	310	0.06%
109 - Euclid CSD Tax Levy (Additional)	21,946	12,272	8	8,658	4	1,003	1	13	0.06%
110 - Fairview Park CSD Tax Levy	8,555	4,865	1	3,455	0	234	0	1	0.01%
111 - Maple Hts CSD Tax Levy	10,380	5,695	4	4,223	1	457	0	5	0.05%
112 - North Royalton CSD Bond Issue	17,833	9,277	2	8,097	2	454	1	5	0.03%
113 - Richmond Hts LSD Tax Levy	4,956	2,514	0	2,237	0	203	2	2	0.04%
114 - Rocky River CSD Tax Levy	11,959	6,542	3	5,057	0	356	1	4	0.03%
115 - S. Euclid/Lyndhurst CSD Tax Levy	18,339	10,076	3	7,725	2	532	1	6	0.03%
116 - Strongsville CSD Bond Issue	22,945	11,607	4	10,807	2	524	1	7	0.03%
117 - County Charter Amend Art 2	453,688	243,183	96	193,412	58	16,914	25	179	0.04%
118 - County Charter Amend Art 11	451,725	241,541	42	193,464	50	16,597	31	123	0.03%
Total	15,878,422	8,291,738	5,725	6,962,361	4,477	612,888	1,233	11,435	8.73%